

Acest manual este proprietatea Ministerului Educației Naționale.

Manualul școlar a fost aprobat prin Ordinul ministrului educației naționale nr. 5043 din 25.08.2015, în urma evaluării, și este realizat în conformitate cu programa școlară aprobată prin Ordinul ministrului educației naționale nr. 5003/02.12.2014.

Manualul este distribuit elevilor în mod gratuit, atât în format tipărit, cât și în format digital, și este transmisibil timp de patru ani școlari, începând cu anul școlar 2014-2015.

Inspectoratul școlar	
Şcoala / Colegiul / Liceul	

ACEST MANUAL A FOST FOLOSIT:

		Clasa Anul școlar		Aspectul manualului*			
Anul	Numele elevului			format tipărit		format digital	
			,	la primire	la predare	la primire	la predare
1							
2							
3							
4							

^{*} Pentru precizarea aspectului manualului se va folosi unul dintre următorii termeni: **nou**, **bun**, **îngrijit**, **neîngrijit**, **deteriorat**.

- Cadrele didactice vor verifica dacă informațiile înscrise în tabelul de mai sus sunt corecte.
- Elevii nu vor face niciun fel de însemnări pe manual.



Jenny Dooley - Virginia Evans

Programa școlară pentru disciplina LIMBA MODERNĂ Clasele a III-a – a IV-a, aprobată prin Anexa nr. 2 la ordinul ministrului educației naționale nr. 5003/02.12.2014

Siguranța copiilor pe Internet



031.80.80.000 www.helpline.sigur.info

72 pagini

116.111 - numărul de telefon european de asistență pentru copii



		Competences	Vocabulary	Structures	Project
4	Unit 7 (pp. 4-9) 7a It's so cute! 7b We're all wet! 7c I'm so sweet!	 1.1 Identify the global significance of a clearly articulated oral message in a familiar context. 1.3 Understand age appropriate oral messages. 2.2 Participate in everyday conversations about familiar topics. 2.3 Describe people/characters in a simple way. 3.2 Understand the global significance of simple texts about familiar topics. 	parts of the body	the verb 'have got' plurals (irregular)	Write about your favourite cartoon character
Module	Unit 8 (pp. 10-19) 8a Talent Show! 8b Abracadabra! 8c Watch me go! Troll Tales 4 Go Green! Our World Checkpoint 4	 1.1 Identify the global significance of a clearly articulated oral message in a familiar context. 1.3 Understand age appropriate oral messages. 2.2 Participate in everyday conversations about familiar topics. 2.3 Describe people/characters in a simple way. 3.2 Understand the global significance of simple texts about familiar topics. 3.3 Understand simple familiar messages from friends, peers, teacher. 	• activities	the verb 'can'	Write about what you can do
2	Unit 9 (pp. 20-25) 9a My new clothes! 9b A lovely day! 9c Who's wearing ?	 1.1 Identify the global significance of a clearly articulated oral message in a familiar context. 1.3 Understand age appropriate oral messages. 2.2 Participate in everyday conversations about familiar topics. 2.3 Describe people/characters in a simple way. 3.1 Recognise phrases and symbols used in everyday situations. 3.2 Understand the global significance of simple texts about familiar topics. 3.3 Understand simple familiar messages from friends, peers, teacher. 	• clothes • weather	present continuous	Write about your magic moments
Module	Unit 10 (pp. 26-35) 10a At the animal park! 10b Wild things! 10c Two funny rabbits! Troll Tales 5 Go Green! Our World Checkpoint 5	 1.1 Identify the global significance of a clearly articulated oral message in a familiar context. 1.3 Understand age appropriate oral messages. 2.2 Participate in everyday conversations about familiar topics. 2.3 Describe people/characters in a simple way. 3.1 Recognise phrases and symbols used in everyday situations. 3.2 Understand the global significance of simple texts about familiar topics. 3.3 Understand simple familiar messages from friends, peers, teacher. 	• animals	present continuous	Write a letter



		Competences	Vocabulary	Structures	Project
le 6	Unit 11 (pp. 36-41) 11a Lunchtime! 11b Fairy cakes! 11c Listen to my tummy!	 1.1 Identify global significance of a clearly articulated oral message in familiar contexts. 1.2 Identify time and quantity (prices, numbers) in everyday situations. 1.3 Understand age appropriate oral messages. 2.1 Request and provide information on numbers, prices and expressions of time. 2.2 Participate in everyday conversations about familiar topics. 2.3 Describe people/characters in a simple way. 3.2 Understand the global significance of simple texts about familiar topics. 3.3 Understand simple familiar messages from friends, peers, teacher. 	• food • time	present simplesome/any	Write about your favourite meal
Module	Unit 12 (pp. 42-51) 12a Alvin's Day! 12b Environment Day! 12c Another lovely day! Troll Tales 6 Go Green! Our World Checkpoint 6	 Identify global significance of a clearly articulated oral message in familiar contexts. Understand age appropriate oral messages. Request and provide information on numbers, prices and expressions of time. Participate in everyday conversations about familiar topics. Describe people/characters in a simple way. Recognise phrases and symbols used in everyday situations. Understand the global significance of simple texts about familiar topics. Understand simple familiar messages from friends, peers, teacher. 	daily routine Environment Day days of the week	present simple prepositions of time	Write about your favourite day
	Our School (pp. 52-54)	 2.2 Participate in everyday conversations about familiar topics. 2.3 Describe people/characters in a simple way. 3.1 Recognise phrases and symbols used in everyday situations. 3.2 Understand the global significance of simple texts about familiar topics. 			
	Round-up (p. 55)	2.1 Request and provide information on numbers, prices and expressions of time.			
	Happy Easter! (pp. 56-57)	2.1 Request and provide information on numbers, prices and expressions of time.3.2 Understand the global significance of simple texts about familiar topics.			
	Mother's Day! (pp. 58-59)	 1.3 Understand age appropriate oral messages. 3.2 Understand the global significance of simple texts about familiar topics. 4.1 Write cards for birthdays and celebrations. 4.2 Write a simple message for a classmate. 			
	Fun Time (pp. 60-71)	 1.1 Identify global significance of a clearly articulated oral message in familiar contexts. 1.2 Identify time and quantity (prices, numbers) in everyday situations. 1.3 Understand age appropriate oral messages. 2.1 Request and provide information on numbers, prices and expressions of time. 2.2 Participate in everyday conversations about familiar topics. 3.1 Recognise phrases and symbols used in everyday situations. 3.2 Understand the global significance of simple texts about familiar topics. 3.3 Understand simple familiar messages from friends, peers, teacher. 4.2 Write a simple message for a classmate. 			
	Evaluation (p. 72)				



It's so cute!

















eyes

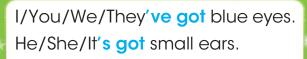






face

fair hair




I've = I have

He's = He has



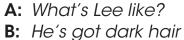
🕼 Listen and choose.

Funny Faces! Complete and match in your notebook.



- 1 He's got long ears.
- 2 He ... got a big nose.
- 3 They ... got fair hair.
- 4 She ... got big eyes.
- 5 It ... got a big mouth.





and brown eyes.















hand

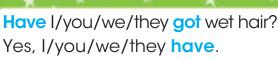


head

long tail



wet



No, I/you/we/they haven't.

Has he/she/it got big ears? Yes, he/she/it has. No, he/she/it hasn't.

I haven't got blue eyes. She hasn't got big ears.



Read and match in

your notebook. Then

(a teeth





men



woman





feet





tooth





women





foot



children



Look, read and answer.

- 1 Has Henry got a small head? No, he hasn't.
- 2 Has Charlie got long arms?
- 3 Have Gill and Gemma got short legs?
- 4 Have Kenny and Kim got long tails?











I'm so sweet!



Listen and read.



I've got hair on my ears.
I've got hair on my head.
I've got hair on my tail.
I've got hair on my legs!





I've got hair everywhere, From my head to my feet! I've got hair everywhere, I'm a kitten and I'm sweet!






I've got hair on my tummy.
I've got hair on my feet;
And when I lick my body,
I've got hair on my teeth!





Now sing and do!











Read and choose. Then listen and read.





Profic: Draw and write in your notebook.





My hero is Scrat. He's got big eyes and a big nose. He's got a long tail, too! He's fantastic!



Monty the mouse has got a big mouth!







Talent Show!





- 1 Mona can
- 2 Emma can
- 3 Lee can

- a play the piano.
- **b** play the guitar.
- c sing.















I/You can swim. He/She/It can sing.

I/you can't draw. He/She/It can't fly. Can you draw? Yes, I can./No, I can't.

I can't = I cannot



Look and write in your notebook.

GAN GANT





She **can't** play the piano.

It ... sing.



He ... ride a bike. He ... dance.



She ... swim.

It ... jump.



Copy in your notebook. Then find someone who can ...

CO SUPER	mame-
1 play the piano.	?
2 dance.	?
3 ride a horse.	?
4 swim.	?
5 draw.	?
6 ride a bike.	?

A: Julie, can you play the piano?


B: Yes, I can.



Now tell the class.

Julie can play the piano ...









This is for you!

4 Here is the Amazing Harry!















Look, read and match in your notebook.







hop.



3) They can jump.



We/you/they can sing.

Can we/you/they swim? Yes, we/you/they can. No, we/you/they can't.

We/you/they can't fly.



Look and answer. Write in your notebook.









Let's sing!

We're Zappy and Zip. We can do magic tricks! What can we do? What can we do? We're Zappy and Zip. We can do magic tricks! We can fly, we can fly! Zipperoo!








Watch me go!

Listen and match in your notebook.







Now sing and do!















do karate



seat belt

helmet

fast

slow







Read and say yes or no. Then listen and read.

1 Scott is nine years old.

2 He can do karate.

My name's Scott and I'm eight years old. I can do a lot of things. I can swim and I can do karate, too. Look at me in my car! I can drive really well. Watch me qo!



Ortfolio: Draw and write in your notebook.







My name's Emily. I'm nine years old. I can sing and I can dance, too.





The circus clown can colour the circles.





In my garden I can..!







My Garden of Wonder! I can taste the apples.
I can smell the flowers.
I can see the funny spider!
I can hear the birds.
I can touch the trees.
My garden's full of wonder!

.17





Rachel Atherton

This is **Rachel Atherton**. She's from the UK. Rachel's got red hair and brown eyes. She can ride a bike really well.

Ronaldinho

This is **Ronaldinho**. He's from Brazil. Ronaldinho's got long dark hair and brown eyes. He can play football really well! He's great!





Read and answer.

- 1 Who's from Brazil?
- 2 Who's got red hair?

- 3 Who can play football?
- 4 Who can ride a bike?



wife about your favourite sports person in your notebook.

















tail/hair.

It's got a short They've got hair on their feet/arms. ears/eyes.

It's got big

He's got a big It's got three nose/mouth.

hands/heads.



Make sentences in your notebook.





2 Frank

3 Lisa

4 Rita

5 Sue

jump.

can

can't

swim.

ride a bike.

ride a horse.

play the piano.



Write the plurals in your notebook.

man

3 child

5 woman

2 tooth 4 foot



Read and answer in your notebook.

- 1 Can you sing?
- 2 Can you ride a horse?
- 3 Have you got a brother?
- 4 Can you fly?
- **5** Have you got blue eyes?
- 6 Can you play the piano?

- identify parts of the body
- talk about appearance
- talk about abilities







My new clothes!





Read, choose and say.

- 1 Mona's wearing new ...
 - **a** trousers.
 - **b** shoes.

- **2** Emma's wearing a new ...
 - **a** T-shirt. **b** dress.
- **3** The boys are playing ...
 - **a** football.
 - **b** the guitar.













T-shirt shoes



l'm = l amHe's = He is We're = We are



What are they doing? Look and complete in your notebook.

1 She's playing the guitar.

2 ... reading a book.

3 ... singing.

4 ... playing football.

5 ... picking flowers.





Listen and match in your notebook.







What are they wearing? Look again and say.









A lovely day!





- Good idea!
 - Picture 5
- 3 It's raining!

Hooray!

4 Erlina!















It's raining.

It's snowing.

It's sunny.

It's windy.

It's cold.

It's hot.

It's raining.

We're getting wet.

rain - raining

BUT get - getting

The sun is shining.

play - playing

shin∉ - shining



Look and complete in your notebook.

It's a lovely day in the Magic Forest. Look!

- **1** Mona is
- 2 Erlina is
- **3** Alvin and Willow are
- 4 Lee and Emma are ... a bike.
- **5** Harry is ... the guitar.





Look and match in your notebook.

- 1 Oh, no! We're getting wet!
- 2 Look, it's having a bath!
- **3** The sun is shining! Let's go to the park!







What's the weather like today? Look and say.









Who's wearing ...?

Listen and point.

Who's wearing glasses?
Glasses! Glasses!
Who's wearing glasses?
I know! It's Ben!



Who's wearing red socks?
Red socks! Red socks!
Who's wearing red socks?
I know! It's Pam!







Now sing along!



In groups, sing about Jack and Katie.

Who's wearing blue shorts?

Who's wearing brown boots?





















trainers

Read and match in your notebook. Then listen and read.

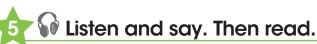




or Polio: Draw and write in your notebook.



This is me at Disneyland.
It's a very
hot day. I'm
wearing a
Mickey
Mouse hat.











At the animal park!







Which picture? Read and say.

- 1 Let's go on the train!
- 2 Why is the train stopping?
- Picture 2
- 3 They're not hippos!
- 4 Look at the zebras!















cross



lion

hippo

rhino

eat

drink

sleep

Am I eating?

Yes, you are./No, you aren't.

Are you eating?

Yes, I am./No, I'm not.

he she } eating?

Yes, he/she/it is. No, he/she/it isn't.

we you } eating?

Yes, we/you/they are. No, we/you/they aren't.

Look and complete in your notebook.

- 1 Are the lions sleeping? No, they aren't.
- 2 ... the giraffe eating? Yes,
- 3 ... the hippos running? No.
- 4 ... the zebras swimming? No,
- 5 ... the rhino drinking water? Yes,





Listen and number in your notebook.










Now act out the story.







Wild things!











crocodile







elephant

seal

boat

Is the monkey climbing?

No, it isn't climbing. It's running.



Spot the differences!





A: In picture A, Lee is flying a kite.

B: In picture B, Lee isn't flying a kite. He's riding a bike.



Talk with your friend.



A: Look at the hippos. What are they doing?

B: They're eating.

A: Eating? Cool!



What am I? Guess!



I'm green. I've got a long tail and a big mouth. I can swim. What am I?





Two funny rabbits!

Listen and read.

Two funny rabbits
Are hopping away,
Hopping away, hopping away.
Two funny rabbits
Are hopping away,
Hopping away today!

Two funny ducks Are flying away, Flying away,!

Two funny sheep
Are running away,
Running away,







Look at the picture again and say yes or no.

- 1 There are nine animals on the farm.
- 2 The cow is sleeping.

- 3 The chicken has got five eggs.
- **4** The goat is drinking water.
- **5** The sheep are flying.















duck

sheep

chicken



What's wrong with the picture? Read and correct in your notebook. Then listen and read.

Dear Mum and Dad,

I'm having a great time on the farm. It's sunny today. I'm wearing my new blue shorts. I'm helping grandpa with the COWS. I love it here! See you soon, Ben





Folio: Draw and write in your notebook.



Dear Mum and Dad, I'm having a great time on the farm. I love it here! See you soon,



🕼 Listen and say. Then read.



Are you wearing trainers on the farm?







Green! 5

Fun on the farm!




Which animals are Farm Animals? Look and say.





What's on a farm? Look and choose.





Horio: In groups, make your own farm. Present it to the class.





Read and match.

A We're riding on the Log Ride.

BI'm having breakfast with Tigger.



This is me at Disneyland, Paris.

1) ... My mum is taking the picture.

This is me at Alton Towers with my friends. 2) ... Can you see me? I'm wearing glasses.





Draw or stick a picture of yourself having fun.

Present it to the class.






Look, read and match in your notebook.

- **a** It's snowing. I'm wearing my jacket and my boots.
- **b** It's sunny. I'm wearing my T-shirt and my skirt.
- **c** It's hot. I'm wearing my T-shirt and my shorts.
- **d** It's cold. I'm wearing my jacket and my trousers.



2

Look and say yes or no.



- 1 The monkey is climbing a tree.
- 2 The elephants are sleeping.
- **3** The lion is running.
- **4** The giraffes are eating.

Choose.

- 1 A: Are you wearing glasses?
 - B: a) Yes, he is.
 - b) Yes, I am.
- 2 A: Is the seal sleeping?
 - B: a) No, it is.
 - b) No, it isn't.
- **3** A: Are the girls picking flowers?
 - B: a) Yes, they aren't.
 - **b)** Yes, they are.
- 4 A: Are we wearing socks?
 - B: a) No, you aren't.
 - **b)** Yes, you aren't.

Now I can

- talk about clothes
- say what the weather is like
- talk about animals
- read and write about actions happening now







Lunchtime!







It's one o'clock.

breakfast

🕠 Listen and read.



- 1 It's one o'clock!
- 2 Do you like tomatoes?
- **3** Here you are, Harry.

- a Thanks, Mona.
- **b** It's lunchtime!
- **c** Yes, I do.









tea



sausage





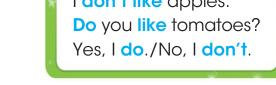


sandwich

hot dog

burger

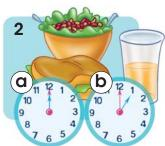
I like carrots. I don't like apples.



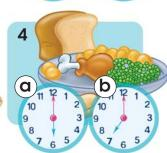


b Listen and choose.









Look, choose and say.



















Now talk with your friend.

1 A: Do you like carrots? B: Yes, I do. Yummy! or No, I don't, Yuk!

Now ask and answer.

1 A: What time is it?

B: It's eight o'clock.

A: Eight o'clock?

B: Yes. It's breakfast time!







Fairy cakes!











- 1 Can we help? Picture 2
- 2 Is there any sugar in the cupboard?
- 3 Here we are!
- 4 There aren't any fairies in them!











juice



milk



rice



meat



bread



3

Write a, an or some in your notebook.

1 a hot dog

5 ... bread

2 ... eggs

6 ... tomato

3 ... apple

7 ... meat

4 ... milk

8 ... orange



4

Look and complete in your notebook.



- 1 There is some milk.
- 2 There ... cheese.
- **3** There ... tomatoes.
- 4 There ... potatoes.
- **5** There ... orange juice.
- **6** There ... water.

a carrot an egg

some rice
some eggs

There is **some** cheese.

There are **some** eggs.

There isn't **any** milk.

There aren't any apples.

Is there **any** ice cream? Are there **any** tomatoes?

5

What's in the fridge? Memory game.








Listen to my tummy!



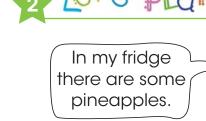








Now sing and do!





In my fridge there are some pineapples and some cheese.







honey



butter



cereal pineapple



peas banana




chocolate





Who is who? Read and find out. Then listen and read.







by Class 3A

My favourite meal is breakfast. Breakfast is at eight o'clock. I like toast, butter and honey for breakfast. Yummy! Ben, 11

My favourite meal is lunch. Lunch is at twelve o'clock. I like sandwiches, apple juice and chocolate for lunch. Yummy! Katie, 10

My favourite meal is supper. Supper is at seven o'clock. I like chicken, peas and orange juice for supper. Yummy! Emily, 11



Polio: Draw and write in your notebook.



Listen and say. Then read.



My favourite meal is breakfast. I like cereal with milk and toast with butter and honey. Yummy!



Dean is eating chocolate ice cream.







Alvin's day!

























watch TV go jogging have a shower listen to music go to bed do homework



I/You **go** to work at nine o'clock. He/She/It gets up at seven o'clock.

I/You don't go to bed late.

He/She/It doesn't watch TV in the afternoon.

Do I/you listen to music in the evening? Yes, I do./No, I don't.

Does he/she/it have a shower at night? Yes, he/she/it does.

No, he/she/it doesn't.

get → gets

have → has

go → goes



What does Emma do every day? Read and complete in your notebook.



Now look and say.

In the morning

Emma 1) ... (get up) at seven o'clock and 2) ... (have) breakfast. She 3) ... (go) to school at nine o'clock.

In the afternoon

Emma gets home at four o'clock. Then she 4) ... (do) her homework and 5) ... (watch) TV.





Ask and answer.

A: Does Emma get up at six o'clock?

B: No, she doesn't. She gets up at seven.



What about you? Tell the class.

In the morning I have my breakfast ...





Module 6

Environment Day!





















autumn

winter

spring

baby

bird



We/You/They pick fruit in summer. We/You/They don't go to school in summer.

Do we/you/they pick fruit in winter? Yes, we/you/they do. No, we/you/they don't.

Fairies in the forest! Read and match in your notebook.

- 1 The spring fairies fly kites and pick flowers.
- 2 The autumn fairies make umbrellas and collect fruit and nuts.
- 3 The winter fairies dance in the snow and ski down the branches of the trees.
- 4 The summer fairies swim all day and sing with the birds.













Now talk with your friend.

- **A:** What's your favourite season?
- **B**: Spring.
- A: What do you do in spring?
- B: I fly my kite.









Another lovely day!

Listen and point.





Tick Tock, it's eight o'clock,
Another lovely day!
I have a shower, I go to school,
I'm happy it's today!

Tick Tock, i<mark>t's o</mark>ne o'clock, Another lovely day! I eat my lunc<mark>h, I</mark> play outside, I'm happ<mark>y it</mark>'s today!

Tick Tock, it's six o'clock,
Another lovely day!
I watch TV, I ride my bike,
I'm happy it's today!

Tick Tock, it's ten o'clock,
Another lovely day!
I read a book, I go to sleep,
I'm happy it's today!



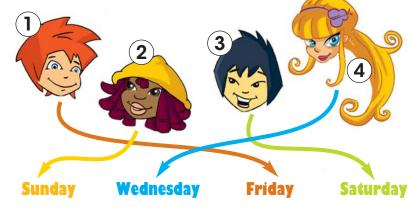


Now sing and do!



Look and say.

1 Harry's favourite day is Friday.





Monday Tuesday Rednesday Friday Saturday Sunday

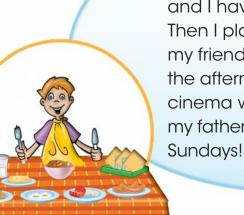


Read and choose the best title. Then listen and read.

My favourite day

At the cinema

Days of the week



My favourite day is Sunday.
On Sundays I get up late and I have a big breakfast!
Then I play football with my friends in the park. In the afternoon, I go to the cinema with my father. I love







My favourite day is Saturday. I go to the park with my friends. I love Saturdays!



Sharon sells shoes on Saturdays.





Ga Green! 6

Veggie Power!



Look and say which part we eat!

	Bulb	Root	Leaves	Fruit	Seeds
Garlic					
Carrot					
Lettuce					
Tomato					
Corn					



Make your Veggie Power salad!











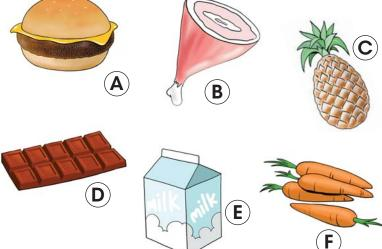




Read and match in your notebook.

- 1 I like burgers. Yummy!
- 2 I don't like meat. Yuk!
- 3 I like chocolate. Yummy!
- 4 I don't like carrots. Yuk!
- 5 I don't like milk. Yuk!
- 6 I like pineapples. Yummy!





2

Read and complete in your notebook.

- 1 A: When ... you ... to school?
 - **B:** ... eight o'clock.
- 2 A: When ... Emma ... TV?
 - **B:** ... the afternoon.
- 3 A: When ... you ... lunch?
 - B: ... one o'clock.
- **4 A:** When ... Lee ... a shower?
 - **B:** ... the evening.

3

Read and answer.

- 1 What's your favourite season?
- 2 What do you do in ...?

- **5 A:** When ... Alvin and Erlina ... to music?
 - **B:** ... night.
- 6 A: When ... Mona ... to bed?
 - B: ... nine o'clock.

Now I can

- talk about food
- talk about likes and dislikes
- tell the time
- read and write about daily routines
- talk about seasons
- say the days of the week

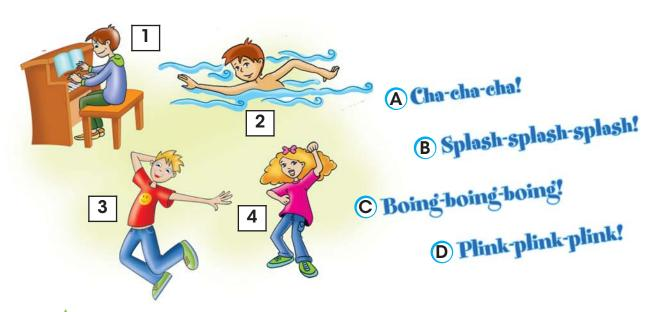








Look and match.



Complete the poem in your notebook.

I can dance, I can dance,

Cha - cha - cha!
I can swim, I can swim,
...
I can play the piano,
...
I can jump, I can jump,
...











In Alaska, it is very cold and there is a lot of snow.

In Australia, it is very hot and sunny.



Pack your suitcase! Look and match in your notebook.



Prifolio: Choose a country. Pack your suitcase. Present your picture to the class.







Read and complete in your notebook.



Summer

Bees fly

from flower to

2) 🤼 .

They make a lot of honey.

Winter

Bees eat

their 3)



. . . .

It's cold.

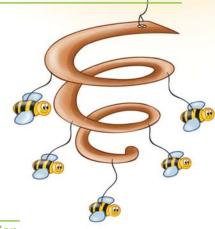
Autumn

Bees get their



ready for winter.







Module 6 — Cross-Curricular Section



*

Talk with your friend.

	- 1	2	3	4	5	6
A	The same of the sa					
В						
C			771	Mas		
D		-		\$	000	
E					Scours & Control of the Control of t	
F				50	999	







Read and complete in your notebook. Use: hat, flowers, chocolate, tree, eggs, basket.

It's Easter morning. Ellie and Ned wake up early. They have 1)



and toast for breakfast. Mum gives them an Easter 2)

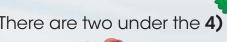


... for the Easter

egg hunt! They go into the garden to look for the 3)

.. eggs. Where

are they?



There are two under the 4) There are four on the chair. There are six



.... There are four in Dad's 6) ..., too! They collect



the eggs and put them in their baskets. Then, they count them. Ellie and

Ned have got the same number of eggs!



Now answer!

- 1 How many eggs are there all together?
- 2 How many eggs have Ellie and Ned got each?



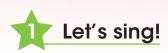




Graftwork: Make an Easter basket.



Mether's Day



I love you, Mummy,
I really do!
You're always happy
And funny, too!
When it is sunny,
I think of you!
I love you, Mummy,
You love me, too!





What's the secret message? Use the code to find out.

$$A = 1$$
 $E = 5$ $I = 9$ $M = 13$

$$M = 13$$
 $Q = 17$ $U = 21$

$$B = 2$$
 $F = 6$ $J = 10$ $N = 14$ $R = 18$ $V = 22$ $Z = 26$

$$C = 3$$
 $G = 7$ $K = 11$ $O = 15$ $S = 19$ $W = 23$

$$D = 4$$
 $H = 8$ $L = 12$ $P = 16$ $T = 20$ $X = 24$



Y = 25



Write a secret Mother's Day message in your notebook. Ask your friend to read it.



Give your mum an award.

Dear Mum, You are the greatest Mum on Earth! HAPPY







What other special holidays do you know? Make a calendar. Present it to the class.



★ Fun Time 7*

This is Bozo the clown.
He's got ... hair, ... eyes and a ... mouth. Look at his nose. It's ...! Bozo has got a ... hat, too.
He's very funny!



Read and complete in your notebook.



Write a message for your friend in your notebook.









Write what they have got and what they haven't got in your notebook.

Pam	X	✓	X	✓
Jack	✓	X	✓	X
John & Tony	X	✓	✓	X
Helen & Nancy	X	X	✓	✓
Steve	✓	X	✓	X

1 Pam has got a ball and roller-skates, but she hasn't got a teddy bear or a guitar.



Read the story. Look at the pictures and complete in your notebook.







* * Fun Time 8*



Choose the correct word.





Look, read and match in your notebook.











What can Tina do? What can't she do? Look, read and write in your notebook.



can draw. She 2)



..., but she



... the piano.



Look, read and write in your notebook.









* * * Fun Time 9*

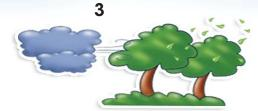


Look and write in your notebook.

It's hot. It's snowing. It's windy.
It's raining.

It's sunny.







It's cold.









Read and write in your notebook.

Dear Mum and Dad,

We 1) 're having (have) a great time here in Spain. It's hot today! The sun 2) ... (shine). Peter and Mike love the beach! I 3) ... (sit) under my umbrella and Peter 4) ... (play) in the water and he 5) ... (get) wet! Anna and Mike 6) ... (swim). We like it here.

Love, Penny











Match in your notebook.

- 1 printer
- 2 keyboard
- 3 speakers
- 4 mouse
- 5 screen





Read and match in your notebook.

- 1 cut
- **2** copy
- 3 paste
- 4 save
- 5 print













Make sentences in your notebook or using a computer.

- they/not play football
 They aren't playing football.
- 2 the monkey/not climb/the tree
- 3 the lions/sleeping?
- 4 the rhino/drink water

- 5 the birds/not fly
- 6 the giraffe/eat?
- 7 the birds/sit/on the hippo?
- 8 the zebras/run/fast





* * * Fun Time 10*



Look, read and number the sentences in your notebook.

- **a** It's an elephant.
- **b** It's a hippo.
- c It's a kangaroo.
- d It's a crocodile.
- e It's a giraffe.
- f It's a lion.
- g It's a seal.
- h It's a panda.
- i It's a zebra.
- j It's a goat.
- k It's a rhino.
- I It's a monkey.





Read and choose.

- 1 Listen! Kevin ... the piano.
 - A are playing B is playing
- Where's Tina? ... on the phone?A She is talkingB Is she talking
- 3 The children ...! They're playing.
 - A isn't eating B aren't eating
- 4 What ... wearing? Is it a hat?
 - A you are
- B are you
- 5 Look, Mum! I ... a snowman!
 - A'm making B making



- 6 Mary ...! She's jumping.
 - A isn't dancing
 - B aren't dancing
- 7 Be quiet! Dad
 - A are sleeping B is sleeping
- 8 You ... to the teacher!
 - A isn't listening
 - B aren't listening



Read and answer.



- 1 A: Is he reading a book?
 - B: Yes, he is.



- 2 A: Is he singing?
 - B: No, he isn't. He's sleeping.



- 3 A: Is he eating?
 - B: ...



- **4 A:** Are they riding a horse?
 - B: ...



- **5 A:** Is she playing the piano?
 - **B:** ...



- **6 A:** Are they swimming?
 - B: ...



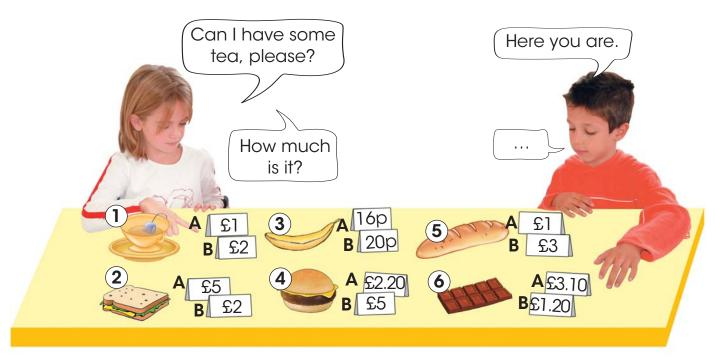


Fun Time



🞧 Listen and choose. Talk with your friend.







What time is it? Look and say.











It's eight o'clock.







Read and complete. Use: like or don't like.



- 1 I don't like milk.
- X
- **5** You ... sandwiches.

- **2** You ... rice.
- 1
- **6** I... meat.

- 3 I... pineapples.
- 7 I... chicken.
- 4 You ... ice cream.

8 I... potatoes.



Read and complete. Use: some or any.

- 1 Mum, is there any apple juice?
- **2** We've got ... orange juice, but we haven't got ... milk.
- 3 Sorry, but there isn't ... sugar!
- 4 Is there ... spaghetti in the cupboard?

- **5** There isn't ... rice on the table.
- 6 There aren't ... sandwiches in my lunch box.
- 7 There is ... ice cream in the fridge.
- 8 Are there ... tomatoes in the garden?



Complete. Use: a, an or some.

- 1 an orange
- 2 ... banana
- 3 ... bread
- 4 ... hot dog
- 5 ... rice
- 6 ... apple
- 7 ... milk
- 8 ... fairy cakes







Fun Time 12*



Look and complete in your notebook.



1 get up



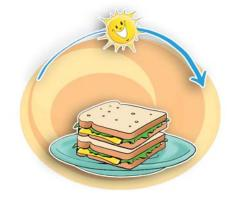
2 have a s...



3 have b...



4 go to w...



5 have 1...



6 listen to m...



7 go j...



8 do h...



9 go to b...





Read and choose.

- 1 Leat/eats fruit.
- **2** We do/does our homework in the afternoon.
- 3 Do/Does they talk in class?
- **4** Robert walk/walks to work in the morning.
- **5** Does/Do the girls like football?

- 12
- **6** You don't/doesn't go to school in summer.
- 7 Does/Do your dog sleep in your bedroom?
- 8 They don't/doesn't listen to the teacher.



What does Wendy do every day? Read and choose.



Wendy 1) ... at 7 o'clock every day and 2) ... breakfast. She

3) ... to school at 8 o'clock. She 4) ... lunch at 1 o'clock. She

5) ... home at 4 o'clock. Then she 6) ... her homework. In the evening she 7) ... to music or 8) ... TV. She 9) ... to bed at 10 o'clock.

1	Α	gets	up
---	---	------	----

B get up

B do

2 A have

B has

7 A listens B listen

3 A goes

B go

8 A watches

B watching

4 A have

B has

9 A goes

6 A does

B go

5 A comes

B come





Evaluation



Look, read and write yes or no in your notebook.

- 1 This is a helmet.
- 2 This is a skirt.
- **3** This is a sausage.
- 4 This is a bird.
- 5 This is a pineapple.













Complete in your notebook.



MONSTEROM

My monster has got a big

- 1) hdea ... and a long 2) soen It's got three 3) seye ..., short
- **4) egls** ... and big **5) tefe** It hasn't got ears. It is very funny.



Read and choose.

- 1 He has / have got small ears.
- 2 The baby has got 2 small tooth / teeth.
- 3 Can you help me? I can / can't draw.
- 4 What you are doing / are you doing today?
- **5** There are some / any fairy cakes in the fridge.

4

Read and choose.

- 1 A: What's Mike like?
 - **B:** a) He's got dark hair and blue eyes.
 - **b)** He likes bananas.
- 2 A: Can you play the piano?
 - B: a) Yes, I have.
 - b) Yes, I can.
- **3 A:** What are you wearing today?
 - B: a) It's blue.
 - b) My new trousers.
- **4** A: Are there any tomatoes?
 - **B:** a) Yes, there are.
 - b) Yes, they are.
- **5 A:** What do you do in the afternoon?
 - B: a) I watch TV.
 - b) It's five o'clock.



Published by Express Publishing

Liberty House, Greenham Business Park, Newbury,

Berkshire RG19 6HW, United Kingdom

Tel.: (0044) 1635 817 363 Fax: (0044) 1635 817 463

email: inquiries@expresspublishing.co.uk

www.expresspublishing.co.uk

© Jenny Dooley - Virginia Evans, 2015

Colour Illustrations: © Express Publishing, 2015

Illustrated by Simon Andrews, Alexandra Lewis, Alan Shephard, Stone, Terry Wilson © Express Publishing, 2015

First published 2015

Made in EU

All rights reserved. No part of this publication may be reproduced, stored in a retrieval system, or transmitted in any form or by any means, electronic, photocopying or otherwise, without the prior written permission of the publishers.

This book is not meant to be changed in any way.

ISBN 978-1-4715-4029-5

Acknowledgements

We would like to thank all the staff at Express Publishing who have contributed their skills to producing this book. Thanks for their support and patience are due in particular to: Meryl Philips (Editor in Chief), Julie Rich (senior editor); Alex Barton (senior production controller) and the Express Publishing design team; and Emily Newton, Kevin Harris, Daniel Parker, Erica Thompson and Timothy Forster. We would also like to thank those institutions and teachers who piloted the manuscript, and whose comments and feedback were invaluable in the production of the book. Special thanks to Bridget, Chris, Georgina, Anna, Dennis, George and Jackie who took part in the recording.

Digital Book software developed by Infomedia Pro.

The authors and publishers wish to thank the following who have kindly given permission for the use of photographic material:

cinetext for the pictures of Daisy Duck, Pinocchio, Bugs Bunny, the Simpsons and Shrek on pp. 5, 9 and 50; everett/www.iml.gr for the pictures of Tasmanian Devil, Winnie the Pooh on pp. 5 and 50.

Every effort has been made to trace all the copyright holders. If any have been inadvertently overlooked, the publishers will be pleased to make the necessary arrangements at the first opportunity.

Marin Marin

Fairyland 3B is a course for young learners of English. Pupils follow the adventures of four children and their friends from the *Magic Forest*.

Components

- Pupil's Book
- Digital Book
- Activity Book
- Teacher's Book
- Picture Flashcards
- Posters
- Teacher's Resource Pack



