

Acest manual este proprietatea Ministerului Educației Naționale.

Manualul școlar a fost aprobat prin Ordinul ministrului educației naționale nr. 5043 din 25.08.2015, în urma evaluării, și este realizat în conformitate cu programa școlară aprobată prin Ordinul ministrului educației naționale nr. 5003/02.12.2014.

Manualul este distribuit elevilor în mod gratuit, atât în format tipărit, cât și în format digital, și este transmisibil timp de patru ani școlari, începând cu anul școlar 2014-2015.

Inspectoratul școlar	
Şcoala / Colegiul / Liceul	

ACEST MANUAL A FOST FOLOSIT:

	Numele elevului	Clasa	Anul școlar	Aspectul manualului*				
Anul				format tipărit		format digital		
				,	,	la primire	la predare	la primire
1								
2								
3								
4								

^{*} Pentru precizarea aspectului manualului se va folosi unul dintre următorii termeni: **nou**, **bun**, **îngrijit**, **neîngrijit**, **deteriorat**.

- Cadrele didactice vor verifica dacă informațiile înscrise în tabelul de mai sus sunt corecte.
- Elevii nu vor face niciun fel de însemnări pe manual.



Jenny Dooley - Virginia Evans

Programa școlară pentru disciplina LIMBA MODERNĂ Clasele a III-a – a IV-a, aprobată prin Anexa nr. 2 la ordinul ministrului educaţiei naţionale nr. 5003/02.12.2014

Siguranța copiilor pe Internet



031.80.80.000 www.helpline.sigur.info

72 pagini

116.111 - numărul de telefon european de asistență pentru copii





		Competences	Vocabulary	Structures	Project
le 1	Unit 1 (pp. 4-9) 1a Hello! 1b The Magic Forest! 1c Colours!	 1.1 Identify the global significance of a clearly articulated oral message in a familiar context. 1.3 Understand age appropriate oral messages. 2.1 Request and provide information on numbers, prices and expressions of time. 2.2 Participate in everyday conversations about familiar topics. 2.3 Describe people/characters in a simple way. 3.1 Recognise phrases and symbols used in everyday situations. 3.2 Understand the global significance of simple texts about familiar topics. 3.3 Understand simple familiar messages from friends, peers, teacher. 	 the characters the numbers (1-10) colours 	• the verb 'to be'	Write about yourself
Module	Unit 2 (pp. 10-19) 2a Time for School! 2b It's a magic pen! 2c Let's do it! Troll Tales 1 Go Green! Our World Checkpoint 1	 1.1 Identify the global significance of a clearly articulated oral message in a familiar context. 1.2 Identify time and quantity (prices, numbers) in everyday situations. 1.3 Understand age appropriate oral messages. 2.2 Participate in everyday conversations about familiar topics. 3.2 Understand the global significance of simple texts about familiar topics. 3.3 Understand simple familiar messages from friends, peers, teacher. 	school items commands	a - an this/that plurals (-s) possessive case imperative	Write about your school things
2	Unit 3 (pp. 20-25) 3a My family! 3b Grandma's here! 3c It's my job!	 1.1 Identify the global significance of a clearly articulated oral message in a familiar context. 1.3 Understand age appropriate oral messages. 2.2 Participate in everyday conversations about familiar topics. 2.3 Describe people/characters in a simple way. 3.2 Understand the global significance of simple texts about familiar topics. 3.3 Understand simple familiar messages from friends, peers, teacher. 	family membersnumbers (11-20)jobs	• the verb 'to be'	Write about a member of your family
Module	Unit 4 (pp. 26-35) 4a At the toyshop! 4b Open it and see! 4c Happy Birthday! Troll Tales 2 Go Green! Our World Checkpoint 2	 1.1 Identify the global significance of a clearly articulated oral message in a familiar context. 1.3 Understand age appropriate oral messages. 2.2 Participate in everyday conversations about familiar topics. 2.3 Describe people/characters in a simple way. 3.2 Understand the global significance of simple texts about familiar topics. 3.3 Understand simple familiar messages from friends, peers, teacher. 4.1 Write cards for birthdays and celebrations. 	toysbirthdays	• these/those • plurals (-es, -ies)	Write a birthday card



		Competences	Vocabulary	Structures	Project
3	Unit 5 (pp. 36-41) 5a Hide! 5b Come out! 5c Where's Alvin?	 1.1 Identify the global significance of a clearly articulated oral message in a familiar context. 1.2 Identify time and quantity (prices, numbers) in everyday situations. 2.2 Participate in everyday conversations about familiar topics. 2.3 Describe people/characters in a simple way. 3.2 Understand the global significance of simple texts about familiar topics. 3.3 Understand simple familiar messages from friends, peers, teacher. 	things in a house	possessive adjectives prepositions of place	Write about your room
Module	Unit 6 (pp. 42-51) 6a In the old house! 6b Where's Missy? 6c Welcome! Troll Tales 3 Go Green! Our World Checkpoint 3	 1.1 Identify the global significance of a clearly articulated oral message in a familiar context. 1.3 Understand age appropriate oral messages. 2.2 Participate in everyday conversations about familiar topics. 2.3 Describe people/characters in a simple way. 3.2 Understand the global significance of simple texts about familiar topics. 3.3 Understand simple familiar messages from friends, peers, teacher. 	rooms things in a house	• there is/ there are	Write about your house
	Our School (pp. 52-54)	2.2 Participate in everyday conversations about familiar topics.3.2 Understand the global significance of simple texts about familiar topics.4.2 Write a simple message for a classmate.			
	Round-up (p. 55)	2.1 Request and provide information on numbers, prices and expressions of time.			
	Merry Christmas! (pp. 56-57)	3.2 Understand the global significance of simple texts about familiar topics. 3.3 Understand simple familiar messages from friends, peers, teacher.			
	Happy New Year! (pp. 58-59)	 Identify the global significance of a clearly articulated oral message in a familiar context. Request and provide information on numbers, prices and expressions of time. Recognise phrases and symbols used in everyday situations. Understand the global significance of simple texts about familiar topics. 			
	Fun Time (pp. 60-71)	 1.1 Identify the global significance of a clearly articulated oral message in a familiar context. 1.2 Identify time and quantity (prices, numbers) in everyday situations. 1.3 Understand age appropriate oral messages. 2.1 Request and provide information on numbers, prices and expressions of time. 2.2 Participate in everyday conversations about familiar topics. 3.1 Recognise phrases and symbols used in everyday situations. 3.2 Understand the global significance of simple texts about familiar topics. 3.3 Understand simple familiar messages from friends, peers, teacher. 			
	Evaluation (p. 72)				

Tello?

Listen and read.







Who are they? Look, read and say.













Talk with your friend.

Hi, I'm Lee.

What's your name?

I'm ... = I am ...

What's ... = What is ...













The Magic Forest! 69









Read, choose and say.

1 Lee is ...

a seven.

b ten.


2 Mona is ...

a nine.

b ten.



Talk with your friend.



Who's that? = Who is that? That's Alvin. = That is Alvin.



Match in your notebook. Then point and say.
























Hello purple, hello blue,
Red for me and green for you!
Hello orange, yellow, too,
Red for me and green for you!

Goodbye purple, goodbye blue, Red for me and green for you! Goodbye orange, yellow, too, Red for me and green for you!

Now sing along!



Look, point and say the colours.

















Read and complete in your notebook. Then listen and read.





Oraw and write in your notebook.



 $oldsymbol{oldsymbol{\omega}}$ Listen and say. Then read.



Hi! I'm Paul.
I'm eight. This
is my cat,
Molly!



My name is Jane and this is Dave.





Time for school!







1 It's an aeroplane.

2 No, it's a pen.

3 And what's that?

A Harry

B Erlina

A Harry

B Alvin

A Erlina

B Alvin







pencil



rubber



book



schoolbag



desk



aeroplane



Complete in your notebook. Use a or an.







... umbrella



... orange



... schoolbag



What's that?
 It's an aeroplane.








Look, ask and answer. Then write in your notebook.

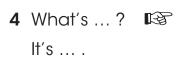
1 What's this? It's a pencil case.















Listen and write yes or no in your notebook.












It's a magic pen!









Oh, no! Look at Harry's pencil case!











Read again and choose.

- 1 Look at Mona's pens/pencils!
- 2 Look at Harry's books/pencil case!










sharpener



ruler

pencil





board

pencils

chair



Count and say. Write in your notebook.





2 three ...



3 four ...

4 five ...



Look at Mona's pencil.

It's so funny!

Look at Mona's pencils.

They're so funny!



Talk with your friend.

1 A: Look at Alvin's hats!
B: They're so funny!

Alvin

Alvin

B: They're so funny!

Alvin

Frlina

B: Erlina



Listen and number in your notebook.





Let's do it!







Listen and point.



A, B, C.
One, two, three.
Read and sing,
Sing along with me!

A, B, C.
One, two, three.
Listen and sing,
Sing along with me!

A, B, C.
One, two, three.
Colour and sing,
Sing along with me!

A, B, C.
One, two, three.
Write and sing,
Sing along with me!





Now sing and do!













open your book







stand up sit down be quiet



🞧 Read and answer. Then listen and read.

Look at my favourite things!

What is Julia's favourite colour?



This is my schoolbag. It's red.



This is my red pencil case.



This is my notebook. It's red, too!



Red is my favourite colour!



Portio: Draw and write in your notebook.



This is my pencil case. It's blue. Blue is my favourite colour!



b Listen and say. Then read.



Look! A red fox in a blue box.









Look at the apple tree. Find, point and say.



Now draw your own fruit tree!



Hello! My name is Lucas. I am 8 years old. I'm from Germany. My flag is black, red and yellow. Hi!
My name's
Jennifer. I'm 9
years old. I'm from
the UK. My flag is
red, white and
blue.

Hello! I'm Jane and I'm 7. I'm from Canada. My flag is red and white.



Read and match in your notebook.

NAME

1 Lucas

2 Jennifer

3 Jane

AGE

9

7

8

FLAG

black, red and yellow

red and white

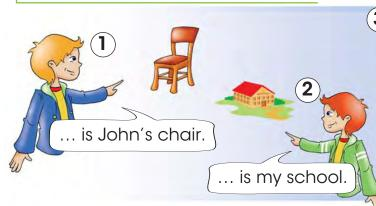
red, white and blue

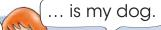






Read and complete in your notebook. Use: this or that.






... is Mark's hat.





Count and write in your notebook.

- 1 ... blue notebooks
- 2 ... yellow pens
- 3 ... purple rubbers
- 4 ... green rulers
- 5 ... orange books



Read and choose.

- 1 A: Is that Harry's pencil case?
 - B: a) No, it's Lee.
 - b) No, it's Lee's.
- 2 A: How old are you?
 - B: a) I'm ten.
 - b) I'm Alvin.
- 3 A: What's your name?
 - B: a) I'm blue.
 - b) I'm Adam.
- 4 A: Who's that?
 - **B: a)** That's great.
 - **b)** That's Mona.

Now I can

- introduce myself and greet others
- count from 1-10
- say the colours
- talk about my school things





My family!



12 twelve 14 fourteen





- 1 Who's a singer?
 - **a** Lee's dad. **b** Lee's brother.
- 2 How old is Wen?
 - **a** He's nineteen.
- **b** He's sixteen.



15 fifteen 17 seventeen 19 nineteen

16 sixteen 18 eighteen

20 twenty





Read and answer.

1 What's your name? I'm Wen.

2 Are you a teacher? No, ... I'm a singer.

3 How old ...? I'm nineteen.

4 Is Lee your brother? Yes,

5 Is Kim your sister? No, my mum. I am (I'm) a pupil.

You are (You're) my friend.

He/She/It is (He's/She's/It's) five.

Are you a teacher?

Yes, I am./No, I'm not.

Is he/she/it five?

Yes, he/she/it is./No, he/she/it isn't.





A 11 / 17	F 19 / 12
B 16 / 13	G 14 / 15
C 12 / 19	H 18 / 16
D 13 / 18	I 15 / 14
E 20 / 11	J 17 / 20





Grandma's here!





- 1 Grandma's here!
- 2 What's that?
- **3** Who's this pretty girl?

- **a** This is my friend, Mona.
- **b** Hello, Grandma.
- c It's a vase.





grandma

grandpa



friend he



happy



sad



flower





Read and match in your notebook.



- **A** We are friends.
- **B** Are you sisters?
- C They're for you.







We are (We're) friends. You are (You're) pretty. They are (They're) flowers.

Are you brothers?
Yes, we are./No, we aren't.
Are they blue?
Yes, they are./No, they aren't.

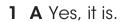


Listen and choose.



Read and complete in your notebook.

family. My mum and dad 3) ... singers. 4) ... they famous? No, they 5) But we 6) ... a very happy family!



B No, it isn't.

2 A Yes, they are.

B No, they aren't.

3 A Yes, they are.

B No, they aren't.

4 A Yes, it is.

B No, it isn't.






It's my job!



1

Listen and point. Then complete in your notebook.





Now sing and do!











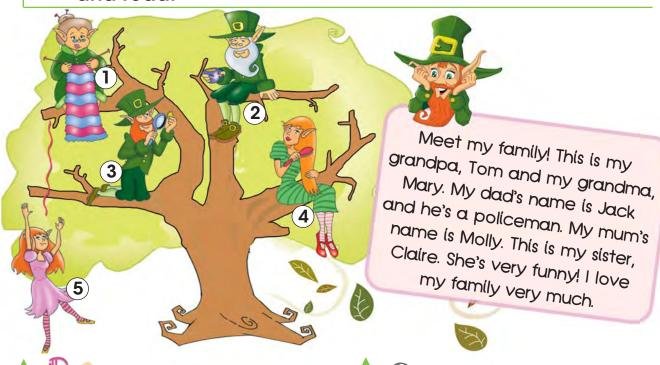






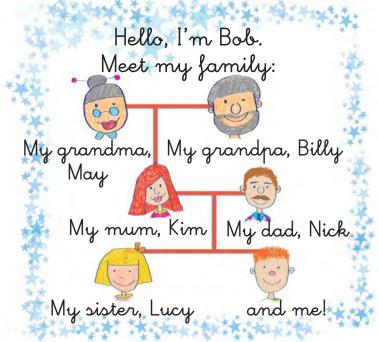


Read and write their names in your notebook. Then listen and read.



Portfolio: Draw and write in your notebook.

Listen and say. Then read.





Grandma's at the zoo and the kangaroos, too!





At the toyshop!





3 Alvin is



2 The cars are

1 The teddy bears are













camera



Ask and answer.



I Alvin: What are these?
Emma: They're teddy bears!
Alvin: They're really nice!



Look and complete in your notebook. Use: This, That, These or Those.



UCTO

1 This bike is great!



4 ... teddy bears are nice!



2 ... cameras are cool!



3 ... kites are cool!



5 ... car is cool!



6 ... dogs are funny!





Open it and see!

















small

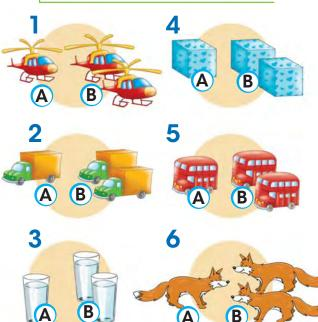


Look and complete in your notebook.











Look and talk with your friend.

A: Happy Birthday, Sam. Here's your present.

B: Wow! A car! Thank you.

A: You're welcome!





Happy Birthday!





It's my birthday today, It's my birthday today! These are my presents, It's my birthday today!

Here's a **kite** and a **plane**, And a super toy **train**! These are my presents, It's my birthday today!

Here's a **ball** and a **car**, And a new toy **guitar**! These are my presents, It's my birthday today!





Now sing along!



Listen and answer in your notebook. Write a name or a number.



- 1 What is the girl's name?

 Anna
- 2 How old is she?
- 3 What is Anna's friend's name?
- 4 Which class are they in at school?














Who are the cards from? Read and say. Then listen and read.





Make a birthday card for your friend.







Look! It's a panda in a purple party hat.

Module 2



Green! 2

Let's Recycle!



Put the things into the correct bins!







Paper, plastic, glass and tin,
Put it all in your recycling bin!
Love our planet, keep it clean,
Always remember the recycling bin!
Recycle, hey!
Recycle! Go!





Present it to the class.





Look, read and complete in your notebook.



- 1 This is Lee's 4 This is Lee's
- 2 This is Lee's 5 This is Lee's
- **3** This is Lee's **6** This is Lee's



Look, read and match in your notebook.

- 1 These are boxes.
- 2 These are lorries.
- **3** Those are buses.
- 4 These are planes.
- **5** That is a train.
- 6 This is a car.







Complete in your notebook. Use: am, is or are.

Pat. She 3) ... my sister.

My mum and dad 4) ...
teachers. They 5) ... great!
We 6) ... a happy family!



4

Read and choose.

- 1 A: Who's this?
 - **B**: a) This is my dad.
 - b) He's sad.
- 2 A: Are they friends?
 - B: a) Yes, you are.
 - **b)** Yes, they are.
- **3** A: Look at those puppets!
 - B: a) They're really nice.
 - b) Help!
- 4 A: What is it?
 - B: a) Open it and see!
 - b) Thank you!
- **5** A: Here's your present!
 - B: a) A teddy bear! Thank you!
 - b) You're welcome!

Now I can

- talk and write about my family
- talk about my toys
- talk about jobs
- count to 20





2 Quick! Hide!

3 It's my computer.

4 Let's play!



1 Hi, Harry. Picture 2



TV









phone

radio



Read and complete in your notebook.

1 I'm George. This is my bike.



- **2** We're brothers. This is ... cake.
- 3 Nice to meet you. What's ... name?



4 They're sisters. ... names are Liz and Ann.



I am Tony. This is my brother.

I – my You – your He – his She – her It – its

We – our You – your They – their



Ask and answer.



A: What colour is his TV?

B: Blue.



1 What's his name?







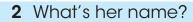


В



















Ρ











Now write your Secret Agent name.



Come out!



wardrobe.

desk.



under

on

the

is



Erlina

2 Alvin











armchair





Where is Alvin?

He's **behind** the tree. He's **under** the bed.

He's **in** the wardrobe. He's **next to** the

He's **on** the cupboard. bookcase.





Look, read and complete.



- 1 The picture is **next to** the bookcase.
- 2 The books are ... the bookcase.
- **3** The teddy bear is ... the table.
- **4** The vase is ... the table.
- **5** The lamp is ... the armchair.



Memory Game!

A: Where's the picture?

B: It's next to the bookcase.





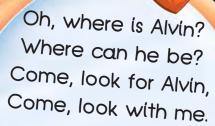





Where's Alvin?







Is he on the table?
Is he on the chair?
Is he on the sofa
With the teddy bear?





Now sing along!










mirror





3

Look, read and correct in your notebook. Then listen and read.



Hi! My name's Lucas and this is my room.

My bed is 1) red and white — my football team's colours! My

2) trains and CDs are in my bookcase.

That's my new 3) TV on my desk.

My room is cool!



Portio: Draw and write in your notebook.



Hi! I'm Anna and this is my room. My bed is pink and my desk is pink and white. My room is pretty!

到本外共发表的一次数次大大大概。



 $oldsymbol{\widehat{bolder}}$ Listen and say. Then read.



A big brown bear in the bath.





In the old house!







- 1 There are spiders in the living room.
- **2** There's a mouse in the kitchen.
- **3** There are frogs in the bathroom.
- **4** There's a bath in the bathroom.

















er gho





door fro

frog

spider

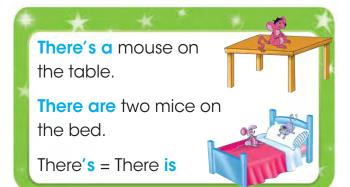
ghost



Ghost Buster! Look and say.









What's in your bedroom? Tell your friend.

In my bedroom there is ...



Look, read and say yes or no.

- 1 There are four rooms.
- 2 There's a clock in the bedroom.
- **3** There are five spiders in the bathroom.
- **4** There's a TV in the kitchen.
- **5** There's a red sofa in the living room.







Bedroom!



There's a bed in the bedroom!





Where's Missy?







- 1 Missy's in
- 2 There are
- 3 There's a

- a mice in the bathroom!
- **b** sink in here.
- c the old cooker!















Is there a sofa?

Yes, there is./No, there isn't.

Are there any chairs?

Yes, there are./No, there aren't.



Look and answer.



- 1 Is there a lamp?
- 2 Is there a sink?
- **3** Are there any mirrors?
- 4 Are there any chairs?
- **5** Is there a phone?
- **6** Is there a fridge?



Choose. Then talk with your friend.

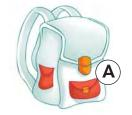


- A: Is there a fridge in your kitchen?
- **B:** Yes, there is. It's next to the cupboards.



Listen and choose.

1 Which is Nick's schoolbag?





2 Where's the fridge?





3 Which is Erica's room?











Welcome!







🕝 Look, listen and choose.

- * An itzy bitzy house is a
- **a** small house.
- **b** big house.

Welcome
to my house.
My itzy bitzy house.
It's an itzy bitzy house for two!

There are pictures on the wall.

There's a carpet on the floor.

And curtains in the window, too!

There are pictures on the wall.

There's a carpet on the floor.

And cushions on the armchair, too!



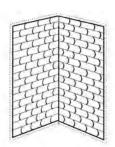


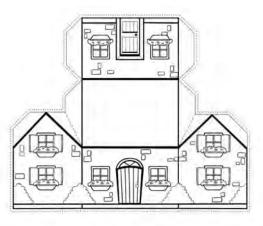


Now sing along!



Let's make an Itzy Bitzy House!











carpet



floor





cushions



Read and complete in your notebook. Then listen and read.

There are ... rooms in Melvyn's house.

Welcome to my house! There's a small living room, a kitchen, a very small bedroom and a bathroom, too! Look! There are pictures on the walls! There's a lovely green carpet in every room. My small house is so nice!






Polio: Draw and write in your notebook.



🕯 Listen and say. Then read.



Welcome to my house! There are three rooms. There are pictures on the wall and carpets on the floor. My house is so nice!



The small ball is on the wall.



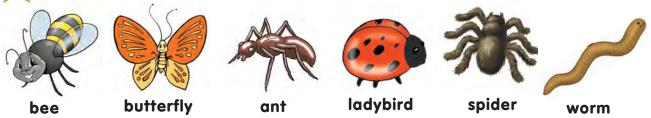


Green! 3

It's a Bug's World!



Look at the picture, find the bugs and point to them.







Now look at the picture again and complete in your notebook.

- 1 The butterfly is in the air.
- 2 The ladybird is ... a leaf.
- **3** The worm is ... a stone.

- **4** The ants are ... the grass.
- **5** The spider is ... a branch.
- **6** The bee is ... a flower.





Present it to the class.







What's in the bedroom? Look and write yes or no in your notebook.

- 1 radio
- 2 wardrobe
- 3 bed
- 4 bookcase
- **5** sofa
- 6 mirror
- 7 computer
- 8 phone
- **9** TV





Now look again and choose.

- 1 There's a radio **on/under** the bed.
- 2 There's a bookcase **behind/in** the bed.
- 3 There's a computer on/next to the desk.
- 4 There's an umbrella under/behind the bed.
- 5 There's a phone in/under the desk.
- **6** There's a chair **on/behind** the desk.



Read and complete in your notebook. Use:

there is or there gren't.





Read and complete.

1 This is Sam. ... house is big.



2 This is Fiona. ... bed is pink.



3 I'm Barry. This is ... computer.



4 We're Mary and Lisa. ... hands are dirty.



5 Jimmy, is this ... book?



- talk about my house and furniture
- talk about possessions
- talk about location







Look and match in your notebook.



Provio: In groups, make a map of your country. Include pictures (animals, buildings, people, food, etc).



业

What is Mona's favourite toy? Break the code!





Write down your favourite toy in code.



食

Read and match in your notebook.





This is your new house. Copy and design a front door for it.



रिक्कारी-पान

*

Talk with your friend.

	- 1	2	3	4	<u>5</u>	6
A					Te !	
В		3		43		Å
C					*	
D	o				160	
E	43			10	2	
F					(82)	Ó





Merry Christmas!



Look and match in your notebook.

- 1 Christmas tree
 - 2 milk
- **3** presents
- 4 stockings
- 5 mince pies











Copy the Christmas poem in your notebook. Complete it with words from Ex. 1.

Christmas in the UK's fun.

There are lots of 1) p... for everyone!

Put them under the Christmas 2) t...,

I hope there's something nice for me!

Put two 3) m... for Santa here,

And some 4) m... for all of his reindeer!

Hang the 5) s..., say goodnight

Because Santa's on his way tonight!

Merry Christmas, everyone!





Happy New Year!



Let's make a New Year's shaker!



Let's sing!





Happy New Year! Happy New Year!
We're having a party and everyone's here!
Come to our party and give a big cheer!
Happy New Year! Happy New Year!



Talk with your friend.































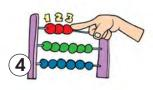






I PARTY











★ Fun Time 1

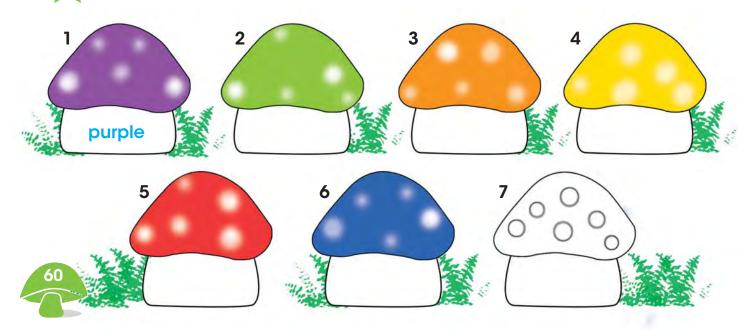


Look and match in your notebook.





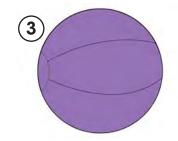
Look and write in your notebook.




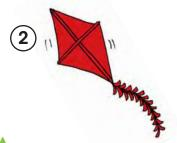



















Ask and answer.



5

Read and choose.

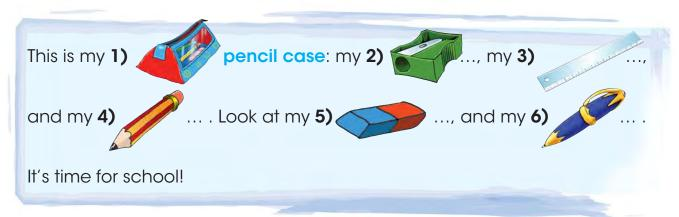
- 1 What's your name?
 - a Hello, Harry.
 - **b** I'm Emma.
- 2 Who's this?
 - a This is Erlina.
 - b This is a ball.
- 3 How old are you?
 - a Oh, that's Alvin.
 - b I'm ten.



* * Fun Time 2*



Read, look and complete in your notebook.





Look, read and match in your notebook.

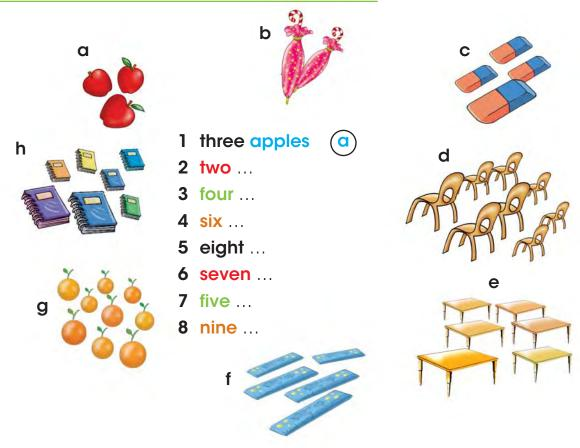
2 pencil case





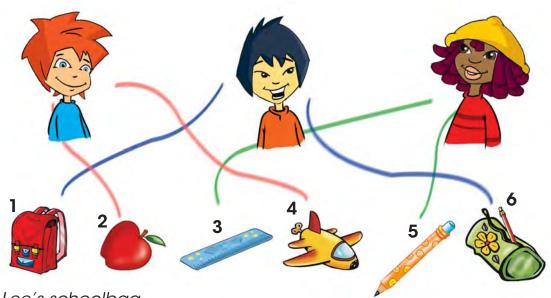


Read and complete in your notebook. Then, look and match.





Look and say. Then write in your notebook.






★Fun Time 3*



Read and complete in your notebook.

mum dad grandpa brother family grandma sister





4) Jack is my **5)** Peter is

my **6)** Mary is my **7)**

We're a happy family!



Write the numbers in your notebook.

11 - eleven **20** - ... **12** - ... **18** - ... **15** - ... **16** - ... **17** - ... **13** - ... **14** - ... **19** - ...



Read and complete in your notebook. Use: am, is or are.

- 1 This is my dog, Toto.
- **2** Hi! I ... Sally.
- **3** You ... not funny.
- 4 My brothers ... famous.

- 5 What ... your name?
- 6 ... you a teacher?
- 7 It ... not a vase.
- 8 ... she your sister?





Ask and answer the questions.





1 Is he a postman? Yes, he is.



4 Is it a sharpener?





5 Is it a dog?



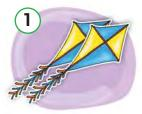
3 Is he a fireman?



6 Is she a singer?



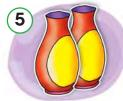
Look, read and answer in your notebook.











1 They're **yellow** and **blue**. Are they flowers?

No, they aren't. They're kites.

2 They're **red** and **blue**. Are they aeroplanes?

Yes, they are.

- 3 They're **black** and white. Are they cats?
- 4 They're green and yellow. Are they hats?
- 5 They're **red** and **yellow**. Are they rubbers?



* * * Fun Time 4*



Look, read and choose the correct word.





Look, read and correct in your notebook.







Write the plurals in your notebook.



1 boy - boys

4 box - ...

7 vase - ..

2 glass - ...

5 apple - ...

6 bus

8 dog - ...

3 fox

Read and write the sentences in plural in your notebook.

- 1 This is my teddy bear.
- 2 That is my ball.
- 3 This is my ruler.

- 4 That is my teddy bear.
- 5 This is my pen.
- 6 That is my book.



Look and write in your notebook. Then play the memory game.









Fun Time 5*



Look at the pictures and the letters. Write the words in your notebook.



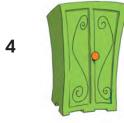
















Complete the sentences in your notebook.

on	in	next to	behind	under
OH	III	nexi io	benina	unaei

1 Where's Jack?
He's on the sofa.



4 Where's the boy? He's ... the tree.



2 Where's the umbrella? It's ... the bed.



5 Where's the pencil? It's ... the notebook.



3 Where's the doll? It's ... the bus.





Read and choose.



This is Alvin.
 My/His hat is green.



4 Your/Her bedroom is really nice, Danny.



2 I'm George. This is my/his computer.



5 We're Jason and Barbara. Look at your/our bikes.



3 This is Sally.
Look at his/her cat.



6 Its/His mother is a teacher.



Read and complete in your notebook. Use: my, your, his, her, their or our.

- 1 Look at Joe and his new kite.
- 2 Hello! What's ... name?
- **3** That's Emma and that's ... radio.
- **4** This is Mary and this is David. That is ... dog.
- **5** We are Paul and Peter. That is ... house.

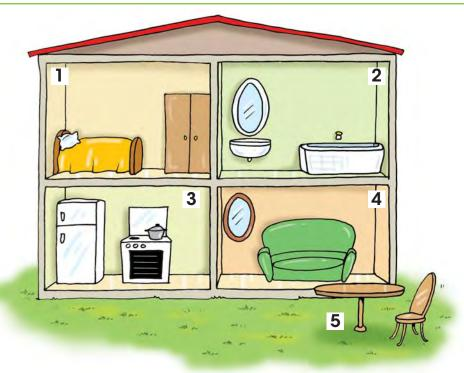
- 6 Hi! ... name's Sarah.
- **7** We're Bob and Kelly. This is ... computer.
- **8** This is my brother. ... name's John.
- 9 Is this ... chair, Tom?
- **10** This is my fish. ... name is Bubbles.



Fun Time 6*



Look and write in your notebook. Use: bathroom, garden, living room, kitchen, bedroom.





Look, read and write yes or no in your notebook.



- 1 There are two armchairs.
- 2 There are pictures on the wall.
- **3** There is a book on the table.
- 4 There is a cushion on the carpet.
- 5 There's a lamp.
- **6** There are curtains in the window.



Which picture? Read, look and say A or B.





- 1 There's a green carpet on the floor.
- **2** There are seven pictures on the wall.



- **3** There are four rooms.
- 4 There are pictures of mice.
- **5** There are three flowers in the vase.
- 6 There are green curtains.



Read, look and answer.



- 1 Is there a teddy bear on the sofa?
 - Yes, there is.
- 2 Is there a chair?
- **3** Are there any cushions on the sofa?
- 4 Is there a book on the bed?
- **5** Are there any CDs on the table?
- **6** Is there a carpet on the floor?



Evaluation



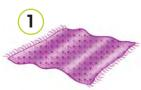
Do the sums and say. Then write in your notebook.

$$C 10 + 5 =$$

Two and five is ...



Look, read and choose.











A carpet **B** curtain

A policeman **B** postman

A desk **B** sharpener

A frog **B** spider

A cupboard **B** bookcase



Read and choose.

- 1 What's this? It's ... umbrella.
 - \mathbf{A} a
- **B** an
- 2 Look at ... dog! It's so cute!
 - **A** Tom
- B Tom's
- **3** There are five ... in this box. Whose are thev?
 - **A** lorries
- **B** lorry
- 4 This is my friend. ... name is Mary.
 - A His
- **B** Her
- 5 ... two mice on the table.

 - **A** There is **B** There are



Read and choose.

- 1 A: What are these?
 - B: a) It's a book.
 - **b)** They're cameras.
- 2 A: Where's Alvin?
 - **B**: a) He's at school.
 - b) He's my friend.
- 3 A: Happy Birthday, Ted!
 - B: a) You're welcome!
 - b) Thank you!
- **4** A: Where's the vase?
 - B: a) Yes, it is.
 - b) On the table.
- **5** A: What's that?
 - B: a) It's Tina's schoolbag.
 - **b)** It's next to the table.



Published by Express Publishing

Liberty House, Greenham Business Park, Newbury, Berkshire RG19 6HW, United Kingdom

Tel.: (0044) 1635 817 363 Fax: (0044) 1635 817 463

email: inquiries@expresspublishing.co.uk

www.expresspublishing.co.uk

© Jenny Dooley - Virginia Evans, 2015

Colour Illustrations: © Express Publishing, 2015

Illustrated by Simon Andrews, Alexandra Lewis, Alan Shephard, Stone, Terry Wilson © Express Publishing, 2015

First published 2015

Made in EU

All rights reserved. No part of this publication may be reproduced, stored in a retrieval system, or transmitted in any form or by any means, electronic, photocopying or otherwise, without the prior written permission of the publishers.

This book is not meant to be changed in any way.

ISBN 978-1-4715-4027-1

Acknowledgements

We would like to thank all the staff at Express Publishing who have contributed their skills to producing this book. Thanks for their support and patience are due in particular to: Meryl Philips (Editor in Chief), Julie Rich (senior editor); Alex Barton (senior production controller) and the Express Publishing design team; and Emily Newton, Kevin Harris, Daniel Parker, Erica Thompson and Timothy Forster. We would also like to thank those institutions and teachers who piloted the manuscript, and whose comments and feedback were invaluable in the production of the book. Special thanks to Bridget, Chris, Georgina, Anna, Dennis, George and Jackie who took part in the recording.

Digital Book software developed by Infomedia Pro.

Every effort has been made to trace all the copyright holders. If any have been inadvertently overlooked, the publishers will be pleased to make the necessary arrangements at the first opportunity.

Fairyland 3A is a course for young learners of English. Pupils follow the adventures of four children and their friends from the *Magic Forest*.

Components

- Pupil's Book
- Digital Book
- Activity Book
- Teacher's Book
- Picture Flashcards
- Posters
- Teacher's Resource Pack



